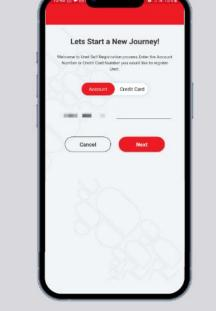


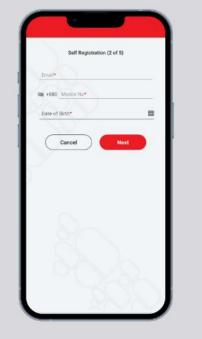




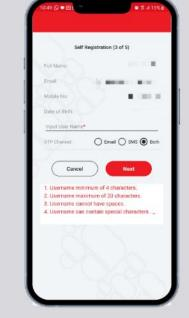
Step-1: Tap on Sign Up



Step-2: Insert your account number in the field

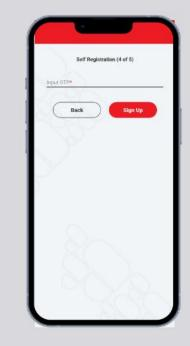


Step-3: Insert your system Email Address, **Phone Number & DOB** in the fileds



Step-4: Input your desired User Name & select the OTP channel to get the OTP



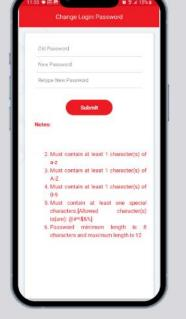


Step-5: Please insert the OTP





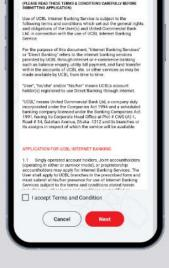




Step-6: A confirmation window will appear

Step-7: Input your User ID & Password, sent to your registered email

Step-8: Change your old password as per guideline and submit



Step-9: Accept the Terms & **Conditions and** tap on the 'Next' **Button**

Step-10: Now, Sign in with your User ID and new

Password

United Commercial Bank PLC